

WITH TLG REWARD POINTS

The TLG Rewards Program makes it easy to reward yourself with valuable eGift Cards to your favorite retailers—all just for using pinSIGHT to effortlessly and efficiently book your client's hotel stays.

HERE'S HOW YOU CAN PIN IT & PROFIT WITH PINSIGHT

STEP 1: Opt into the TLG Rewards Program through pinSIGHT, Travel Leaders Group's powerful hotel booking tool.

STEP 2: Book your client's hotel with pinSIGHT.

STEP 3: Earn 1 Reward Points for every \$1 USD you generate in pinSIGHT sales. For example, if your pinSIGHT sale is for \$100, you get 100 points!

STEP 4: After your client completes their stay, those Reward Points are deposited into your account on your TLG Rewards profile. Once your account reaches 25,000 points—that's \$25,000 in sales—you can start redeeming your points in \$25 eGift Cards.

STEP 5: Treat yourself! Visit the TLG Rewards tab in pinSIGHT and redeem those well-earned points for eGift Cards to a wide variety of stores, including Amazon, Best Buy and more!

REGISTER FOR TLG REWARDS IN PINSIGHT TODAY!

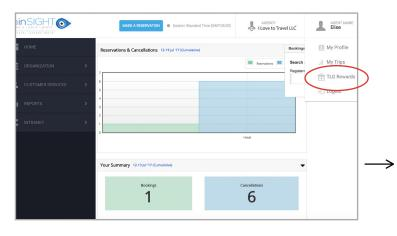


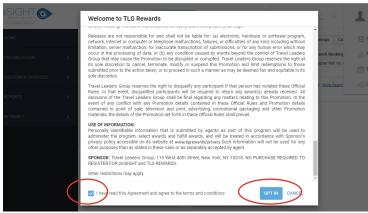


OPTING INTO TLG REWARDS

1. To opt into the TLG Rewards program, sign into pinSIGHT>Back Office>Your Name>TLG Rewards.

A pop up screen will appear asking you to opt in. Check the Terms & Conditions box and click "Opt In"

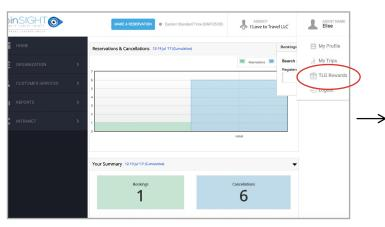


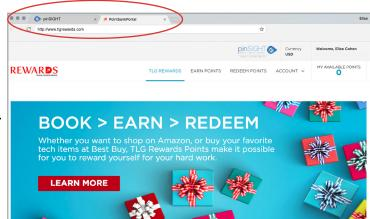


ACCESSING TLG REWARDS

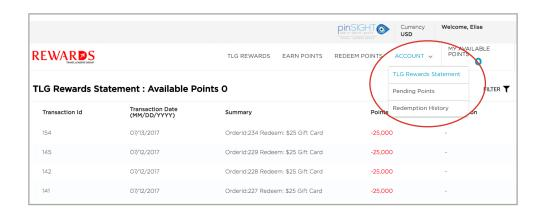
2. To access TLG Rewards, visit pinSIGHT>Back Office>Your Name>TLG Rewards.

TLG Rewards will open up in a new tab.



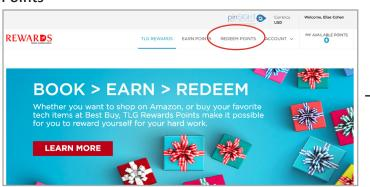


3. Go to "Account" to view your TLG Rewards Statement, Pending Points, Redemption History.

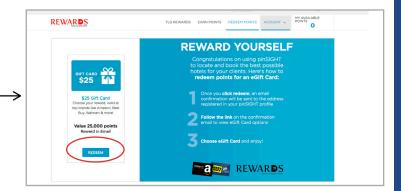


REDEEMING TLG REWARDS POINTS

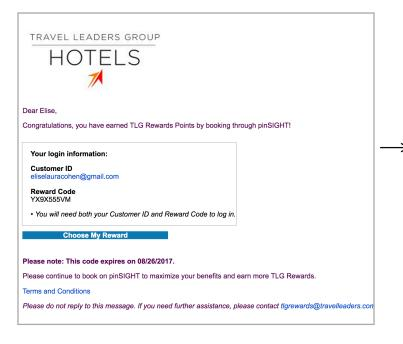
4. To redeem TLG Rewards Points select "Redeem Points"

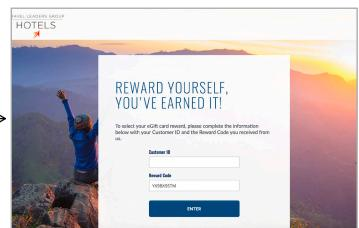


Then, click "Redeem"

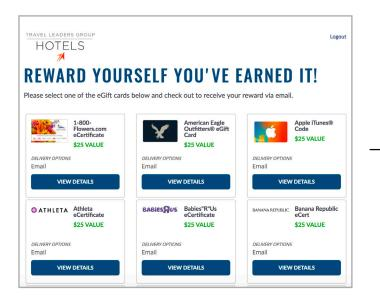



5. Once you redeem your points on the TLG Rewards portal, check your email for a notification from TLG Rewards. This email will take you to the eGift Card selection page. *Make sure "tlgrewards@travelleaders.com" is on your safe-send list.



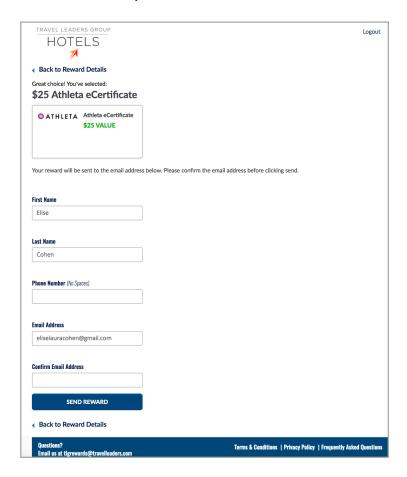


6. Log in with your Customer ID and Reward Code and then select your eGift Card.

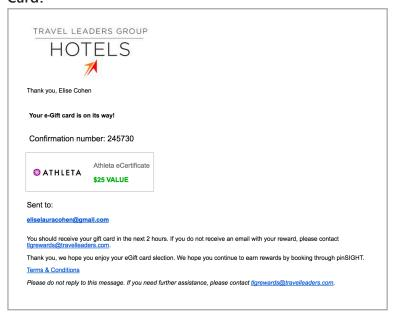




6. Fill out the required fields and click "Send Reward"



7. Check your email for your confirmation and eGift Card!



QUESTIONS ABOUT TLGREWARDS? CONTACT TLGREWARDS@TRAVELLEADERS.COM



